Product:

KLUDI LOGO THM Dual Shower System DN 15

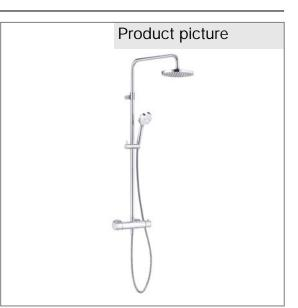
Finishes:

05 chrome

Ref.: 6809505-00

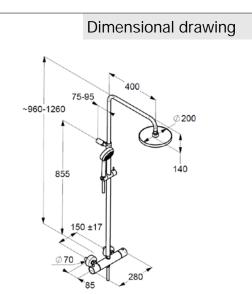
Product description

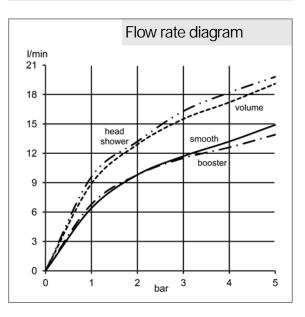
thermostat Dual Shower System DN 15 wall fastening, temperature control handle with hot water safety device 38° C with ceramic shut-off valve as rotary valve $90^{\circ}/90^{\circ}$ shower outlet G 1/2 (below) handshower rotate the handle to the rear shower outlet G 3/4 (up) headshower rotate the handle forward dirt-catcher sieve protected against back flow with KLUDI headshower G 1/2 x Ø 200 mm with KLUDI LOGO 1S handshower G ½ Kludi Logoflex-hose ½ x ½ x 160 mm



Advertisement

thermostat shower mixer, manufacturer KLUDI GmbH & Co KG KLUDI LOGO THM Dual Shower System, item no. 6809505-00, DN 15, chrome plated brass, ceramic shut-off valve as a rotary valve 90°/90°, solid handle, temperature control handle with hot water safety device 38 °C, type: thermostat shower mixer DN 15, shower outlet 1/2 inch, protected against back flow DIN EN 1717, S unions 1/2 x 3/4 inch, dirt-catcher sieve, projection 75/95mm, handshower, manufacturer KLUDI GmbH & Co. KG, KLUDI LOGO handshower 1 S item no. 6810005-00, DN 15, chrome plated plastic, with cleaning system, hand shower with flow 211/ min. at 3 bar 1/min, length 225 mm, connection outside screw 1/2", showerhead height 20 mm, diameter showerhead \emptyset 96 mm, shower outlet top: flow rate 16 l/min at 3 bar, with swivel headshower 1/2 \emptyset 200 mm, with shower pipe with fixing kit projection 400 mm, with KLUDI Logoflexhose 1/2 x 1/2 x 1600 mm, with slider horizontally and vertically adjustable, for pressure type water heater, for continuous line heater, PN 10,





KLUDI •